

Self-Propelled Telescopic Booms

S[™]-40 & S[™]-45

Specifications

| Models | S-40 | | S-45 | |
|--|------------|---------|-------------|---------|
| Measurements | US | Metric | US | Metric |
| Working height maximum* | 46 ft | 14.19 m | 51 ft | 15.72 m |
| Platform height maximum | 40 ft | 12.19 m | 45 ft | 13.72 m |
| Horizontal reach maximum | 31 ft 8 in | 9.67 m | 36 ft 8 in | 11.12 m |
| Below ground reach | 3 ft 2 in | 0.97 m | 4 ft 11 in | 1.5 m |
| ▲ Platform length - 8 ft model | 3 ft | 0.91 m | 3 ft | 0.91 m |
| Platform length - 6 ft model | 2 ft 6 in | 0.76 m | 2 ft 6 in | 0.76 m |
| A Platform width - 8 ft model | 8 ft | 2.44 m | 8 ft | 2.44 m |
| Platform width - 6 ft model | 6 ft | 1.83 m | 6 ft | 1.83 m |
| A Height - stowed | 8 ft 2 in | 2.49 m | 8 ft 2 in | 2.49 m |
| stowed with Trax option | 8 ft 2 in | 2.49 m | 8 ft 2 in | 2.49 m |
| ▲ Length - stowed | 24 ft 3 in | 7.39 m | 27 ft 10 in | 8.48 m |
| transport (jib tucked under) | | | 22 ft 4 in | 6.80 m |
| ▲ Width - standard tires | 7 ft 6 in | 2.30 m | 7 ft 6 in | 2.30 m |
| - Trax option | 7 ft 7 in | 2.31 m | 7 ft 7 in | 2.31 m |
| ▲ Wheelbase | 7 ft 3 in | 2.20 m | 7 ft 3 in | 2.20 m |
| ♠ Ground clearance - center | 1 ft .5 in | 0.32 m | 1 ft .5 in | 0.32 m |

Productivity

| Lift capacity | 500 lbs | 227 kg | 500 lbs | 227 kg | |
|---|-------------------------------------|-----------------|----------------------|-----------------|--|
| Platform rotation | 160° | | 160° | | |
| Vertical jib rotation | | | 135° | | |
| Turntable rotation | 360° continu | 360° continuous | | 360° continuous | |
| Turntable tailswing | 2 ft 10 in | 0.86 m | 2 ft 10 in | 0.86 m | |
| Drive speed - stowed | 4.8 mph | 7.7 km/h | 4.8 mph | 7.7 km/h | |
| raised or extended | 0.68 mph | 1.1 km/h | 0.68 mph | 1.1 km/h | |
| Trax option stowed | 2.5 mph | 4.0 km/h | 2.5 mph | 4.0 km/h | |
| - Trax option raised | 0.68 mph | 1.1 km/h | 0.68 mph | 1.1 km/h | |
| Gradeability - 2WD - stowed** | 30% | | 30% | | |
| - 4WD - stowed** | 40% | | 40% | | |
| Turning radius - inside | 6 ft 8 in | 2.0 m | 6 ft 8 in | 2.0 m | |
| - outside | 15 ft 8 in | 4.78 m | 15 ft 8 in | 4.78 m | |
| Trax option inside | 7 ft 9 in | 2.36 m | 7 ft 9 in | 2.36 m | |
| Trax option outside | 17 ft | 5.18 m | 17 ft | 5.18 m | |
| Controls | 12 V DC proportional | | 12 V DC proportional | | |
| Tires - RT lug | 12.5L-16SL front / 12-16.5 NHS rear | | | | |
| | Trax | | Trax | | |

Power

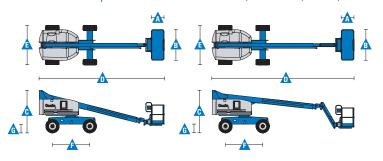
| Power source | 49 hp (36. | 49 hp (36.54 kW) Deutz diesel T4f D2.9L4 | | | | |
|-------------------------|------------------------------------|---|---------|-------|--|--|
| | 49 hp (36. | 49 hp (36.54 kW) Perkins diesel T4f 404D-22 | | | | |
| | 60hp (44.74kW) Ford gas/LPG MSG425 | | | | | |
| Auxiliary power unit | 12 V DC | | 12 V DC | | | |
| Hydraulic tank capacity | 45 gal | 170 L | 45 gal | 170 L | | |
| Fuel tank capacity | 20 gal | 76 L | 20 gal | 76 L | | |
| | | | | | | |

Weight***

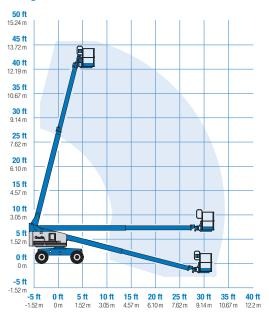
| Standard | 12,310 lbs | 5,584 kg | 15,270 lbs | 6,926 kg |
|----------|------------|----------|------------|----------|
| Trax | 13,680 lbs | 6,205 kg | 16,670 lbs | 7,561 kg |

Standards Compliance

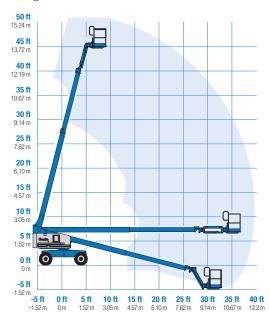




Range Of Motion S-40



Range Of Motion S-45



^{*} The metric equivalent of working height adds 2 m to platform height. U.S. adds 6 ft to platform height.

^{***} Weight will vary depending on options and/or country standards.



^{**} Gradeability applies to driving on slopes. See operator's manual for details regarding slope ratings.



Self-Propelled Telescopic Booms

S[™]-40 & S[™]-45

Features

Standard Features

Measurements

S-40

- 46 ft (14.19 m) working height
- 31 ft 8 in (9.65 m) horizontal reach
- 500 lbs (227 kg) lift capacity

S-45

- 51 ft (15.72 m) working height
- 36 ft 8 in (11.18 m) horizontal reach
- 500 lbs (227 kg) lift capacity

Productivity

- Self-leveling platform
- 160° hydraulic platform rotation
- Proportional joystick controls
- Fuel select switch on platform and ground control panels (Gas/LPG models)*
- Drive enable
- AC power cord to platform
- Horn
- Hour meter
- Tilt alarm
- Descent alarm
- 360° continuous turntable rotation
- · Locking turntable covers
- Positive traction drive
- Two speed wheel motors
- Telematics ready connector
- Entry Toeboard
- Lift Guard[™] Contact Alarm

Power

- 12 V DC auxiliary power
- Anti-restart engine protection
- Auto engine fault shutdown
- Intake air heater (Deutz engine)

Easily Configured To Meet Your Needs

Platform Options

- Steel 8 ft (2.44 m) tri entry with side swing gate (standard)
- Steel 6 ft (1.83 m) dual entry with side swing gate

Jib Options

- Non-jib (S-40 only)
- 5 ft (1.52 m) jib boom (S-45 only)

Engine Options

- 49 hp (36.54 kW) Deutz diesel T4f** (standard)
- 49 hp (36.54 kW) Perkins diesel T4f**
- 60hp (44.74kW) Ford Gas/LPG

Drive Options

- 2WD
- 4WD (standard)

Axle Options

- Active oscillation (4WD)
- Non-oscillating (2WD)

Tire Options

- Rough terrain air-filled (standard)
- Rough terrain foam-filled
- Rough terrain non-marking (air or foam-filled)
- High flotation air-filled
- Sealant treated air-filled
- Trax (track system)

Productivity Options

Options & Accessories

- Half-mesh platform inserts
- Platform top auxiliary rail
- Welder Ready package
- Air line to platform
- Hydraulic oil cooler
- Specialty hydraulic oil (cold weather, fire resistant, or biodegradable)
- Hostile environment kit
- Deluxe hostile environment kit
- Aircraft protection package (6 ft platform only)
- Thumb rocker steer
- Alarm package
- Panel cradle package
- Lockable platform control box covers
- Tow package
- Work light package
- Operator Protective Structure***
- Fall Arrest Bar

Power Options

- Engine gauge package*
- AC generator packages (110V/60Hz -220V/50Hz, 2200W)
- Cold Weather Packages
- Diesel scrubber/muffler (catalytic muffler, Tier 4i only)
- LPG tank 33.5 lbs (15.19 kg) capacity
- Intake air pre-cleaner (Tier 4i only)



- * Available only with Ford engine
- ** Also available as Tier 4i in limited regions *** Available through aftermarket parts only

Genie United States

6464 185th Ave. NE Redmond, WA 98052

Telephone +1 (425) 881-1800 Toll Free in USA/Canada +1 (800)-536-1800 Fax +1 (425) 883-3475

Distributed By:

TSOSEQUIPMENT

760 rue Bériault, Longueuil, Québec (Canada) J4G 1R8 1-833-360-3330 | info@sosequipment.ca

Effective Date: June, 2018. Product specifications and prices are subject to change without notice or obligation. The photographs and/or drawings in this document are for illustrative purposes only. Refer to the appropriate Operator's Manual for instructions on the proper use of this equipment. Failure to follow the appropriate Operator's Manual when using our equipment or to otherwise act irresponsibly may result in serious injury or death. The only warranty applicable to our equipment is the standard written warranty applicable to the particular product and sale and we make no other warranty, express or implied. Products and services listed may be trademarks, service marks or trade names of Terex Corporation and/or their subsidiaries in the USA and many other countries. Terex, Genie and AWP are registered trademarks of Terex Corporation or its subsidiaries. © 2018 Terex Corporation.

S40 0210M. Part No. 109367 www.qeniellift.com