Genie® S®-80 XC™ & S-85 XC

Specifications

Models	S-80 XC		S-85 XC		
Measurements	US	Metric	US	Metric	
Working height max. ⁽¹⁾	86 ft	26.38 m	91 ft	27.91 m	
Platform height max.	80 ft	24.38 m	85 ft	25.91 m	
Horizontal reach max.	68 ft 6 in	20.88 m	74ft 6in	22.71 m	
Below ground reach	5 ft 6 in	1.68 m	8ft 8in	2.64 m	
Platform length (8 ft/6 ft)	3 ft/2 ft 6 in	0.91 m/0.76 m	3 ft/2 ft 6 in	0.91 m/0.76 m	
B Platform width (8 ft/6 ft)	8 ft/6 ft	2.44 m/1.83 m	8 ft/6 ft	2.44 m/1.83 m	
• Height - stowed (tires)	9 ft 2 in	2.80 m	9ft 2in	2.80 m	
D Length - stowed (tires)	37 ft 7 in	11.23 m	40 ft 7 in	12.37 m	
Length - storage/transport (jib tucked under)	-	-	33 ft 8 in	10.25 m	
Width (tires)	8ft 2in	2.49 m	8ft 2in	2.49 m	
G Wheelbase	9ft 4in	2.85 m	9ft 4in	2.85 m	
G Ground clearance - center (tires)	15.8 in	0.40 m	15.8 in	0.40 m	
1 Height under counterweight	3 ft 9 in	1.14 m	3ft 9in	1.14 m	

Productivity

660 lb 1,000 lb	300 kg 454 ka	660 lb	300 kg
,	454 ka	4 000 11-	
	10 1109	1,000 lb	454 kg
3/2	3/2	3/2	3/2
160°	160°	160°	160°
_	_	5ft	1.52 m
_	_	133°	133°
360°	360°	360°	360°
5ft 3in	1.60 m	5ft 3in	1.60 m
3.0 mph	4.8 km/h	3.0 mph	4.8 km/h
0.5 mph	0.2 m/s	0.5 mph	0.2 m/s
45 %	45%	45 %	45 %
7°/5°	7°/5°	7°/5°	7°/5°
12 ft/21 ft 6 in	3.66 m/6.55 m	12 ft/21 ft 6 in	3.66 m/6.55 m
18-625	18-625	18-625	18-625
	160° — 360° 5ft 3 in 3.0 mph 0.5 mph 45 % 7°/5° 12 ft/21 ft 6 in	160° 160° — — — — — — — — — — — — — — — — — — —	160° 160° 160° — — 5 ft — — 133° 360° 360° 360° 5 ft 3 in 1.60 m 5 ft 3 in 3.0 mph 4.8 km/h 3.0 mph 0.5 mph 0.2 m/s 0.5 mph 45 % 45 % 45 % 7°/5° 7°/5° 7°/5° 12 ft/21 ft 6 in 3.66 m/6.55 m 12 ft/21 ft 6 in

Power

Power	Diesel	Diesel	Diesel	Diesel
Hydraulic tank capacity	40 gal	150 L	40 gal	150 L
Fuel tank capacity	35 gal	132L	35 gal	132 L


Weight⁽³⁾ and Floor Loading⁽⁴⁾

Weight (tires)	37,000 lb	16,783 kg	39,500 lb	17,917 kg
Tire contact pressure	130 psi	896 kPa	130 psi	896 kPa
Occupied floor pressure (tires)	370 psf	17.74 kPa	395 psf	18.9 kPa


Sound and Vibration Levels

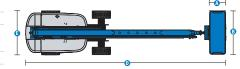
Sound Pressure level (ground workstation)	85 dBA	85 dBA	85 dBA	85 dBA
Sound Pressure level (platform workstation)	78 dBA	78 dBA	78 dBA	78 dBA
Vibrations	$< 2.5 \text{m/s}^2$	$< 2.5 \text{m/s}^2$	$< 2.5 \text{m/s}^2$	$< 2.5 \text{m/s}^2$

Range of motion S-80 XC

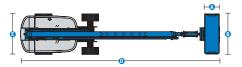


Range of motion S-85 XC











TSOSEQUIPMENT

760 rue Bériault, Longueuil, Québec (Canada) J4G 1R8 1-833-360-3330 | info@sosequipment.ca

- (1) The metric equivalent of working height adds 2 m to platform height. The imperial equivalent adds 6ft to platform height.
- (2) Gradeability applies to driving on slopes and may vary depending on options and machine configurations. See operator's manual for details regarding slope ratings.
- (3) Weight refers to standard configuration and may vary depending on options and/or country standards.
- (4) Floor loading information is approximate and may vary depending on options and machine configurations. It should be used only with adequate safety factors.



760 rue Bériault, Longueuil, Québec (Canada) J4G 1R8 1-833-360-3330 | info@sosequipment.ca

Genie® S®-80 XC™ & S-85 XC

SKU: Standard Model

- S80XC001AF0002: S-80 XC, 4WD
- \$80XC001AE0009: S-80 XC, Lift Power 3kW, 4WD
- **\$80XC001AF0003:** S-80 XC, Lift Power 12kW Welder Ready, 4WD
 - * Build to Order

SKU: Standard Model

- S85XC001AF0003: S-85 XC, 4WD
- **\$85XC001AF0006:** S-85 XC, Lift Power 3kW, 4WD
- S85XC001AF0002: S-85 XC, Lift Power 12kW Welder Ready, 4WD

S	Standard
S+	Standard +
■ Bt0	Build to Order
~	Standard Features
0	Options







Xtra Capacity

Rugged Terrainability

Lift Power

THE YOU THE YO

Genie Genuine Accessories(1)

- Lift Tools Productivity Tools
- Lift Connect Telematics
- Tech Pro Link Handheld Device
- (1) More accessories available from Genie Genuine Parts.

Product specifications are subject to change without notice or obligation. Photographs and/or drawings herein are for illustrative purposes only. Refer to the appropriate Operator's Manual for instructions on proper equipment use. Failure to follow instructions in the Operator's Manual may result in serious injury or death. The only warranty applicable to our equipment is the standard written warranty applicable to the particular product and sale and we make no other warranty, express or implied. Products and services listed may be trademarks, service marks or trade names of Terex Corporation and/or their subsidiaries in the USA and many other countries. Terex, Genle, Quality By Design, Xtra Capacity, Lift Power, Lift Guard, Lift Tools, Lift Connect and Tech Pro Link are registered trademarks of Terex Corporation or its subsidiaries.

3/22

Opt	ion availability	S	S+	Bt
	70 hp, 52 kW, GM Vortec 3.0L, Gas/LPG			0
	74 hp, 55 kW, Deutz TD2.9L, Turbo Diesel, T4f (TRAX and 80/85)	V	V	V
				0
4				
Fower				
5	Second battery			
		V	V	V
		~	V	V
	0	1	V	V
=				
		V	~	0
			V	С
	70 hp, 52 kW, GM Vortec 3.0L, Gas/LPG 74 hp, 55 kW, Deutz TD2.9L, Turbo Diesel, T4f (TRAX and 80/85) Cold weather package Diesel air intake pre-cleaner Positive air shutdown system Diecond battery Anti-restart engine protection Auto engine fault shutdown In cylinder glow plug (diesel only) Sit/1.83m dual-entry platform with side swing gate Sit/2.44m tri-entry platform with side swing gate Sit/1.83m Aircraft protection platform with sliding mid-rail Sit/1.83m Aircraft protection platform with side swing gate Dual axis joystick steering Churb rocker steering Sir line to platform Control box covers Siff Guard Full Mesh panels Sight Package: drive and work lights	V	~	0
	•		0	0
	Control box covers Lift Guard Full Mesh panels Lift Guard Half Mesh panels Light Package: drive and work lights Platform auxiliary top rail			
	•			
_			0	
9				
		V	V	-
		V	~	v
		V	~	-
		<i>V</i>	~	v
		V	~	-
		<i>V</i>	~	-
		v	~	-
		V	~	-
= :				
		V	V	V
			0	С
				C
			0	
		V	V	V
	3		0	С
010000				
Ď.				
5				
				С
			V	V
		V .	V	V
		V	V	V
		V	V	V
		<i>V</i>	V	V
	Hydraulic oil cooler	V	V	V
	Tech Pro Link connector	V	V	V
	Wheel motors 2 speed	V	~	V



